



# 1. Stage 1



CoF	Comstock - Short	Points	60 p
Targets	5 paper, 2 popper, 2 no-shoot, Total 7 targets	Min rounds	12
Firearm	Handgun	Match-%	23.08%
Procedure	On signal, engage all targets visible from within designated area 1 (or 2). Then move to area 2 (or 1) and engage remaining visible targets from the designated area.		
Starting position	Standing anywhere inside area 1 or 2		
Firearm ready condition	Loaded and holstered		
Start on	Audible signal		
Stop on	Last shot		
Penalties	As per current edition of rules		
Safety angles	L/R		
Setup notes			

## 2. Stage 2



CoF	Comstock - Short	Points	50 p
Targets	4 paper, 2 popper, 2 no-shoot, Total 6 targets	Min rounds	10
Firearm	Handgun	Match-%	19.23%

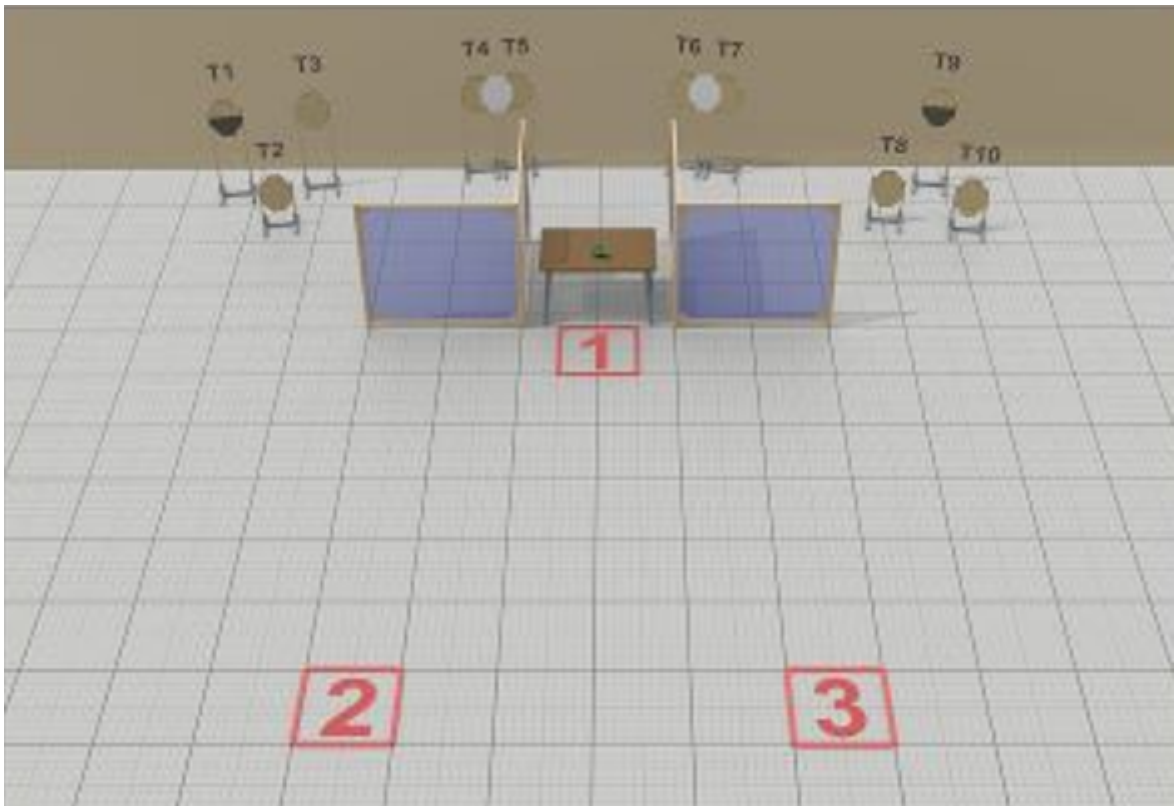
Procedure	On signal, engage all targets visible from within designated area 1 (or 2). Then move to area 2 (or 1) and engage remaining visible targets from within the designated area.
Starting position	Standing anywhere inside area 1 or 2
Firearm ready condition	Loaded and holstered
Start on	Audible signal
Stop on	Last shot
Penalties	As per current edition of rules
Safety angles	L/R
Setup notes	

### 3. Stage 3



CoF	Comstock - Short	Points	50 p
Targets	4 paper, 2 popper, 2 no-shoot, Total 6 targets	Min rounds	10
Firearm	Handgun	Match-%	19.23%
Procedure	On signal engage all targets while sitting in chair.		
Starting position	Sitting in chair. Hands touching knees.		
Firearm ready condition	Laying flat on table. Muzzle pointing downrange. Magazine inserted, empty chamber.		
Start on	Audible signal		
Stop on	Last shot		
Penalties	As per current edition of rules		
Safety angles	L/R		
Setup notes			

## 4. Stage 4



CoF	Comstock - Medium	Points	100 p
Targets	10 paper, 2 no-shoot, Total 10 targets	Min rounds	20
Firearm	Handgun	Match-%	38.46%
Procedure	On signal, engage all targets visible from within designated area 1. Move to area 2 and engage all visible targets from within the designated area 2. Then move to area 3 and engage remaining visible targets from within the designated area 3.		
Starting position	Standing relaxed inside area 1		
Firearm ready condition	Laying flat on table. Unloaded. Muzzle pointing downrange		
Start on	Audible signal		
Stop on	Last shot		
Penalties	As per current edition of rules		
Safety angles	L/R		
Setup notes			