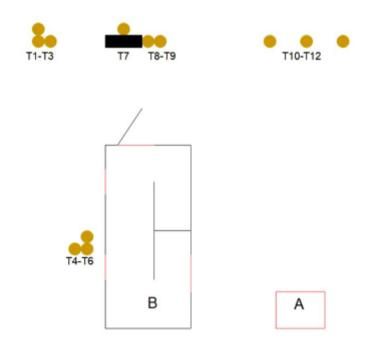
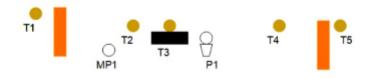
1. Container Södra



CoF	Comstock - Medium	Points	120 p
Targets	12 paper, Total 12 targets	Min rounds	24
Firearm	Handgun	Match-%	17.14%

Procedure	On signal engage targets. Opening door activates T7. T7 is visible at rest.
Starting position	Standing in area A
Firearm ready condition	Loaded and holstered
Start on	Audible signal
Stop on	Last shot
Penalties	As per current edition of rules
Safety angles	Left: 90 degrees following. Right, red and white ribbon on tree
Setup notes	

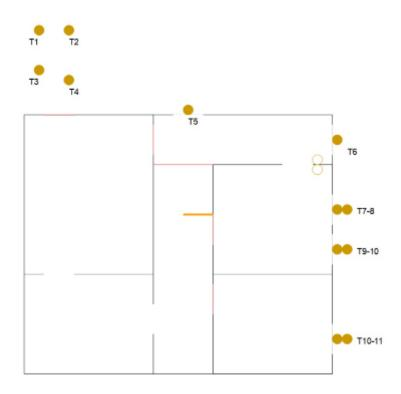
2. Container Norra



CoF	Comstock - Short	Points	60 p
Targets	4 paper, 1 disappering/bonus, 1 popper, 1 plates, Total 7 targets	Min rounds	10
Firearm	Handgun	Match-%	8.57%

Procedure	On signal engage targets. P1 activate moving targets T2 and T3. T3 is visible at rest.
Starting position	Standing
Firearm ready condition	Loaded and holstered
Start on	Audible signal
Stop on	Last shot
Penalties	As per current edition of rules
Safety angles	Left, red and white ribbon on stick. Right, red and white ribbon on stick. Beware of narrow safety angles
Setup notes	

3. Skolhuset



CoF	Comstock - Medium	Points	120 p
Targets	12 paper, 4 no-shoot, Total 12 targets	Min rounds	24
Firearm	Handgun	Match-%	17.14%

Procedure	On signal engage targets.
Starting position	Standing
Firearm ready condition	Unloaded, no magazine in gun, placed on table. As demonstrated by RO.
Start on	Audible signal
Stop on	Last shot
Penalties	As per current edition of rules
Safety angles	Left, red and white ribbon on stick. Right, red and white ribbon on stick.
Setup notes	Shoot'n Score It https://chootrecoreit.com 2025-05-19-00:30

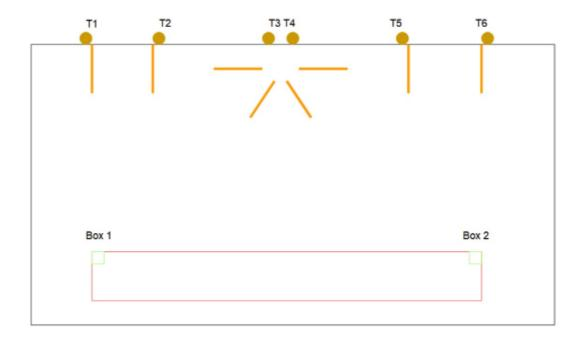
4. Farb-huset nere



CoF	Comstock - Short	Points	60 p
Targets	6 paper, Total 6 targets	Min rounds	12
Firearm	Handgun	Match-%	8.57%

Procedure	On signal engage targets. Pulling handle activate T1. T1 is visible at rest. When moving to stage 5 wait below the stairs.
Starting position	Standing
Firearm ready condition	Loaded and holstered
Start on	Audible signal
Stop on	Last shot
Penalties	As per current edition of rules
Safety angles	90 degrees following
Setup notes	Shootin Score It https://ehootreegrait.com 2025 05 10 00:20

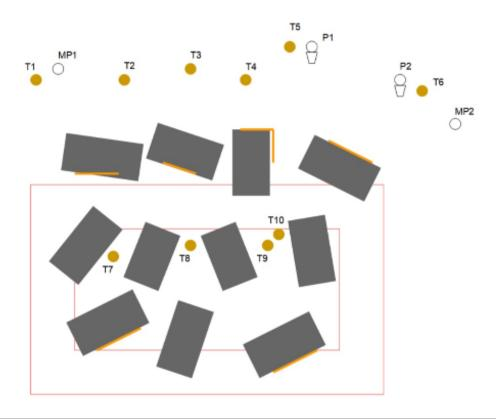
5. Farb-huset taket



CoF	Comstock - Short	Points	60 p
Targets	6 paper, Total 6 targets	Min rounds	12
Firearm	Handgun	Match-%	8.57%

Procedure	On signal engage targets. Prop must start in box 1 or box 2. Prop must ve carried during all shots fired
Starting position	Standing
Firearm ready condition	Loaded and holstered.
Start on	Audible signal
Stop on	Last shot
Penalties	As per current edition of rules
Safety angles	Left, red and white ribbon on stick. Right, red and white ribbon on stick.
Setup notes	Shootin Score It https://ehootroograit.com 2025 05 10 00:20

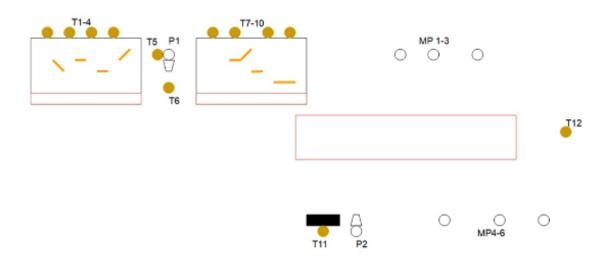
6. Betongplattan



CoF	Comstock - Medium	Points	120 p
Targets	10 paper, 2 popper, 2 plates, 2 no-shoot, Total 14 targets	Min rounds	24
Firearm	Handgun	Match-%	17.14%

Procedure	On signal engage all targets. P1 activates moving target T5 and P2 activate target T6. Targets remain visible at rest.
Starting position	Standing. Hands grabbing door handles on red car. As demonstrated by RO.
Firearm ready condition	Loaded and holstered.
Start on	Audible signal
Stop on	Last shot
Penalties	As per current edition of rules
Safety angles	Left, red and white ribbon on stick. Right, red and white ribbon on stick.
Setup notes	Chartle Coard It https://sheetreesprit.com. 2005 05 40 00 00

7. Emmylund



CoF	Comstock - Long	Points	160 p
Targets	12 paper, 2 popper, 6 plates, 2 no-shoot, Total 20 targets	Min rounds	32
Firearm	Handgun	Match-%	22.86%

Procedure	On signal engage all targets. P2 activate T11. Moving target is visible at rest. You are not allowed to go back into Area A once you have left it. Hot scoring will be conducted
Starting position	Standing in Area A
Firearm ready condition	Loaded and holstered.
Start on	Audible signal
Stop on	Last shot
Penalties	As per current edition of rules
Safety angles	Left, red and white ribbon on stick. Right, red and white ribbon on stick. When entering Area B left safety angle red/white on house.
Setup notes	