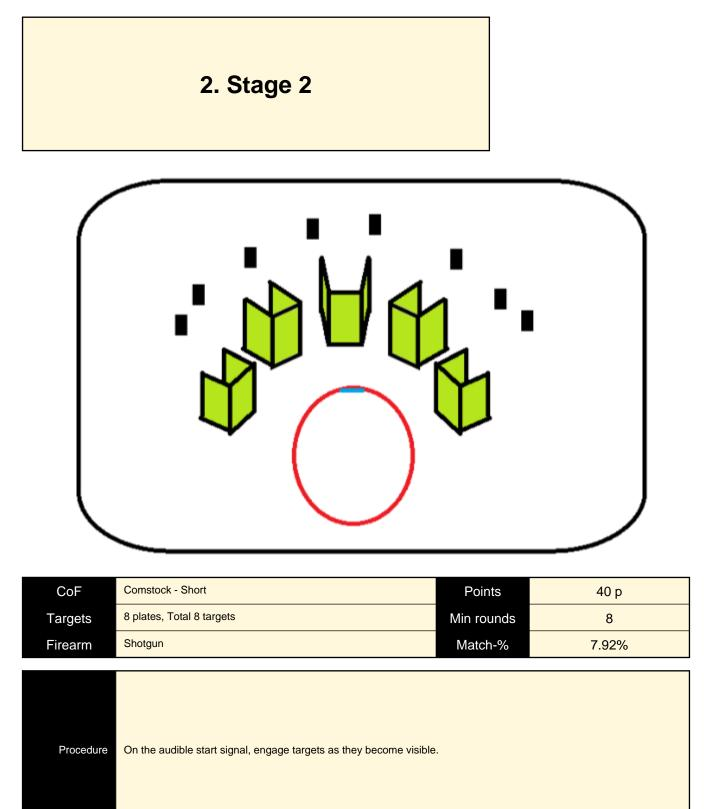
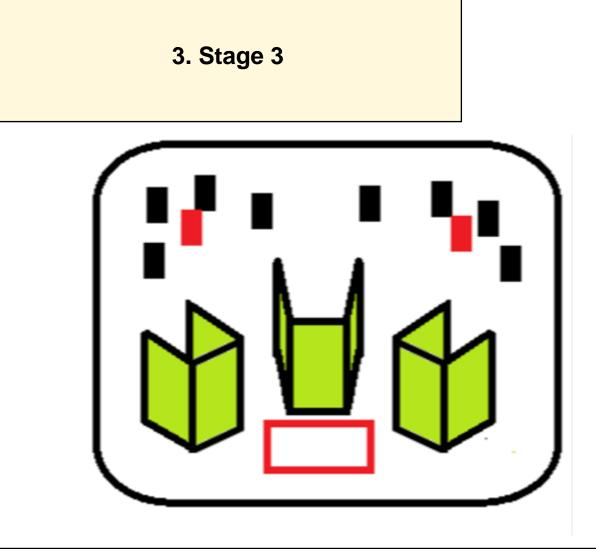


CoF	Comstock - Medium	Points	70 p
Targets	14 plates, 2 no-shoot, Total 14 targets	Min rounds	14
Firearm	Shotgun	Match-%	13.86%

Procedure	On the audible start signal engage targets as they become visible.
Starting position	Standing upright anywhere in the shooting area.Gun held in 2 hands a hip level.8.2.2.1.
Firearm ready condition	Loaded Option 1
Start on	Audible signal
Stop on	Last shot
Penalties	As per current edition of rules
Safety angles	90/90/90
Setup notes	

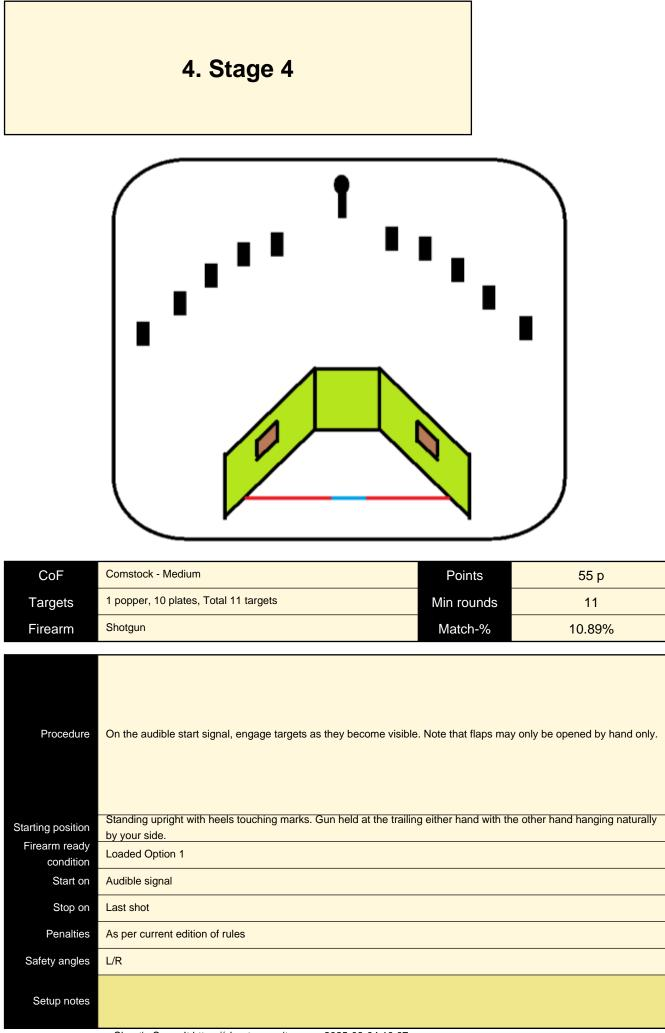


Starting position	Standing upright with toes touching marks. Gun held at trail in strong hand.
Firearm ready condition	Loaded Option 2
Start on	Audible signal
Stop on	Last shot
Penalties	As per current edition of rules
Safety angles	90/90/90
Setup notes	

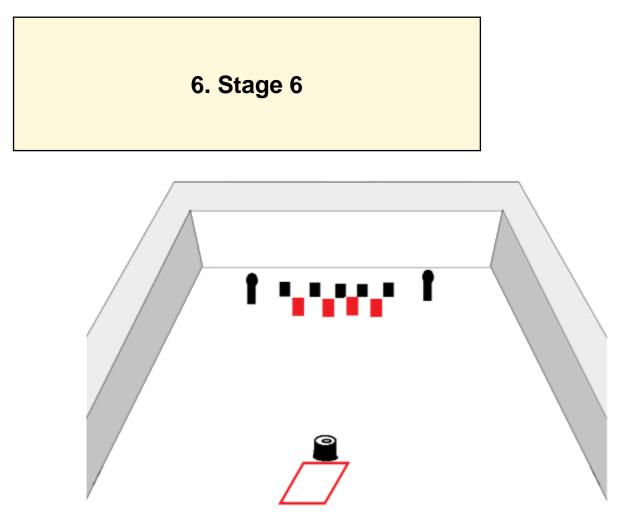


CoF	Comstock - Short	Points	40 p
Targets	8 plates, 2 no-shoot, Total 8 targets	Min rounds	8
Firearm	Shotgun	Match-%	7.92%

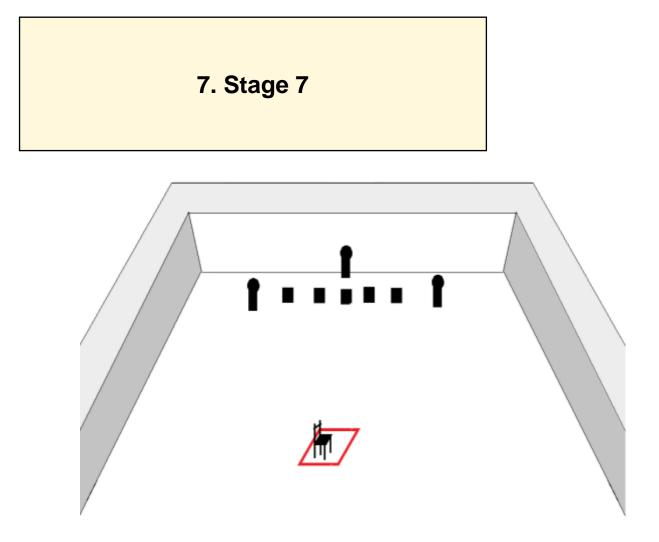
Procedure	On audible start signal engage targets as they become visible.
Starting position	Standing upright anywhere within the shooting area. Gun held in two hands at hip level. 8.2.2.1
Firearm ready condition	Loaded Option 2
Start on	Audible signal
Stop on	Last shot
Penalties	As per current edition of rules
Safety angles	90/90/90
Setup notes	



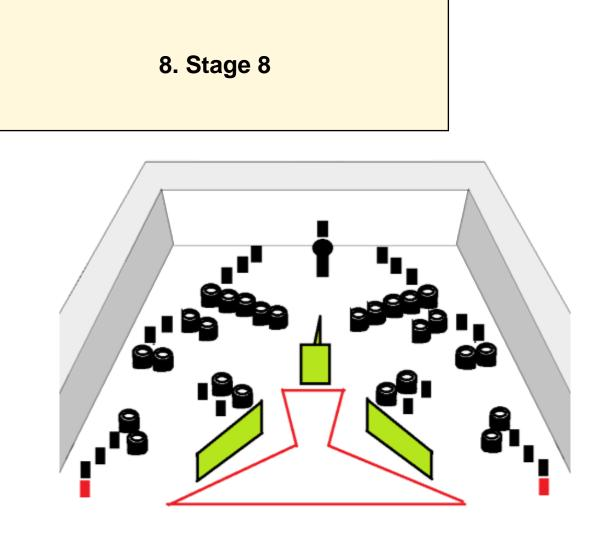
	5. Stage 5		
CoF	Comstock - Short	Points	45 p
Targets	1 popper, 6 plates, 1 frangible, (with 1 10p), Total 8 targets	Min rounds	8
Firearm	Shotgun	Match-%	8.91%
Procedure	On the audible start signal engage targets as they become visibl	e. Note when hit the frang	ible clay is worth 10 points.
Starting position	Standing upright in shooting area. Gun placed on tyres with trigg	er mechanism inside the i	inner rim.
Firearm ready condition	Loaded Option 2		
Start on	Audible signal		
Stop on	Last shot		
Penalties	As per current edition of rules		
Safety angles	90/90/90		
Setup notes			



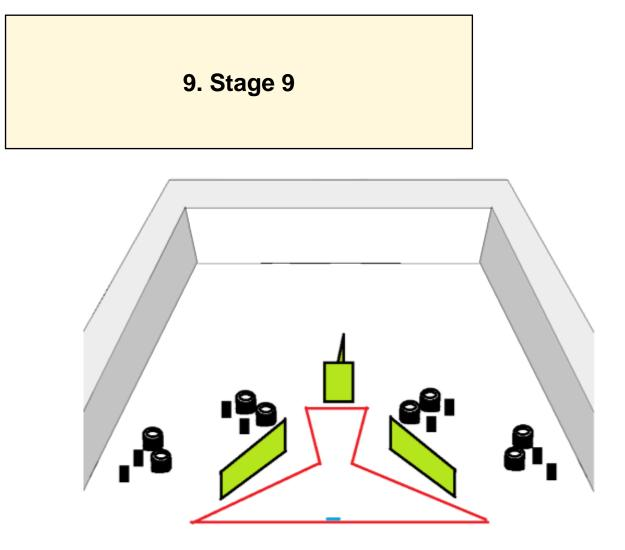
CoF	Comstock - Short	Points	35 p
Targets	2 popper, 5 plates, 4 no-shoot, Total 7 targets	Min rounds	7
Firearm	Shotgun	Match-%	6.93%
Procedure	On the audible start signal engage targets as they become visible.		
Starting position	Standing upright with toes touching marks facing up range. Hands	on head with finger	s I interlocked. Gun on tyre with
Firearm ready	trigger mechanism inside the inner rim.		
condition	Loaded Option 1.		
Start on	Audible signal		
Stop on	Last shot		
Penalties	As per current edition of rules		
Safety angles	90/90/90		
Setup notes			
	Shoot'n Score It https://shootpscoreit.com 2025-08-04 10:07		



CoF	Comstock - Short	Points	40 p
Targets	3 popper, 5 plates, Total 8 targets	Min rounds	8
Firearm	Shotgun	Match-%	7.92%
Procedure	On the audible start signal engage the targets from a seated positi	ion.	
Starting position	Seated on chair with gun held in two hands and resting across you	ur thighs.	
Firearm ready condition	Loaded Option 1		
Start on	Audible signal		
Stop on	Last shot		
Penalties	As per current edition of rules		
Safety angles	90/90/90		
Setup notes			
	Shoot'n Score It https://shootnscoreit.com 2025-08-04 10:07		

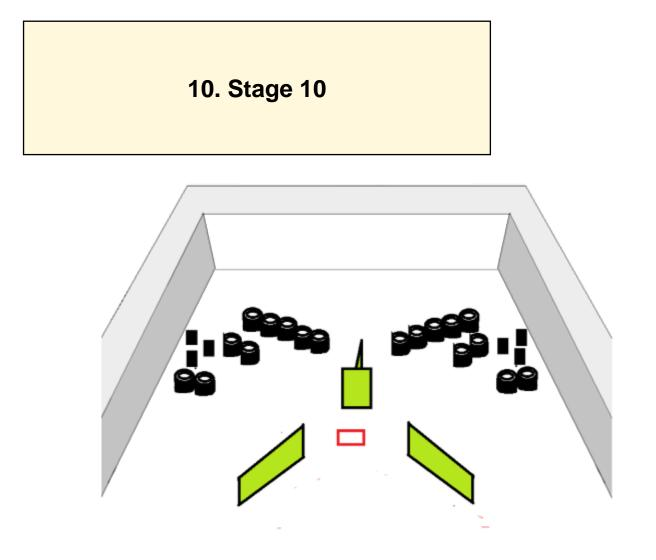


CoF	Comstock - Long	Points	110 p
Targets	1 popper, 21 plates, 2 no-shoot, Total 22 targets	Min rounds	22
Firearm	Shotgun	Match-%	21.78%
Procedure	On the audible start signal, engage targets as they become visible		
Starting position	Standing upright anywhere within the shooting area. Gun held in two	wo hands at hip leve	1.8.2.2.1.
Firearm ready condition	Loaded Option 1		
Start on	Audible signal		
Stop on	Last shot		
Penalties	As per current edition of rules		
Safety angles	90/90/90		
Setup notes	Shoot'n Score It https://shootpscoreit.com 2025-08-04 10:07		



CoFComstock - ShortPoints40 pTargets8 plates, Total 8 targetsMin rounds8FirearmShotgunMatch-%7.92%ProcedureProcedureOn the audible start signal engage targets as they become visible.Starting positionStanding upright with heels touching marks. Gun held in two hands at hip level. Rule 8.2.2.1.Firearm ready conditionLoaded Option 1Start on S				
Firearm Shotgun Match-% 7.92% Procedure On the audible start signal engage targets as they become visible. Image: Comparison of the start signal engage targets as they become visible. Starting position Standing upright with heels touching marks. Gun held in two hands at hip level. Rule 8.2.2.1. Firearm ready condition Start on Start on Audible signal Stop on Last shot Penalties As per current edition of rules Safety angles 90/90/90	CoF	Comstock - Short	Points	40 p
Procedure On the audible start signal engage targets as they become visible. Starting position Standing upright with heels touching marks. Gun held in two hands at hip level. Rule 8.2.2.1. Ended Option 1 Loaded Option 1 Audible signal Last shot Penalties As per current edition of rules Safety angles 90/90/90	Targets	8 plates, Total 8 targets	Min rounds	8
Starting position Standing upright with heels touching marks. Gun held in two hands at hip level. Rule 8.2.2.1. Firearm ready condition Loaded Option 1 Start on Audible signal Stop on Last shot Penalties As per current edition of rules 90/90/90 90/90/90	Firearm	Shotgun	Match-%	7.92%
Starting position Standing upright with heels touching marks. Gun held in two hands at hip level. Rule 8.2.2.1. Firearm ready condition Loaded Option 1 Start on Audible signal Stop on Last shot Penalties As per current edition of rules Safety angles 90/90/90				
Firearm ready condition Loaded Option 1 Start on Audible signal Stop on Last shot Penalties As per current edition of rules Safety angles 90/90/90	Procedure	On the audible start signal engage targets as they become visible.		
Condition Loaded Option 1 Start on Audible signal Stop on Last shot Penalties As per current edition of rules Safety angles 90/90/90		Standing upright with heels touching marks. Gun held in two hands	s at hip level. Rule 8	.2.2.1.
Stop on Last shot Penalties As per current edition of rules Safety angles 90/90/90		Loaded Option 1		
Penalties As per current edition of rules Safety angles 90/90/90	Start on	Audible signal		
Safety angles 90/90/90	Stop on	Last shot		
	Penalties	As per current edition of rules		
Setup notes	Safety angles	90/90/90		
Shoot'n Score It https://shootnscoreit.com 2025-08-04 10:07	Setup notes			

Shoot'n Score It https://shootnscoreit.com -- 2025-08-04 10:07



CoF	Comstock - Short	Points	30 p
	6 plates, Total 6 targets	Min rounds	6 6
Targets			0
Firearm	Shotgun	Match-%	5.94%
Procedure	On the audible start signal, engage targets as they become visible box.	from your weak sho	oulder only, whilst remaining on
Starting position	Standing upright on box. Gun held in two hands at hip level. Rule a	82.2.1	
Firearm ready condition	Loaded Option 1		
Start on	Audible signal		
Stop on	Last shot		
Penalties	As per current edition of rules		
Safety angles	90/90/90		
Setup notes	Shoot'n Score It https://shootnscoreit.com 2025-08-04 10:07		

Shoot'n Score It https://shootnscoreit.com -- 2025-08-04 10:07