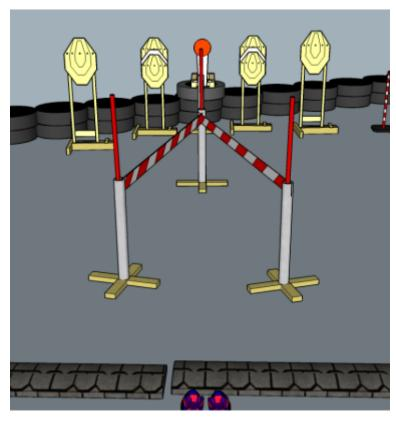
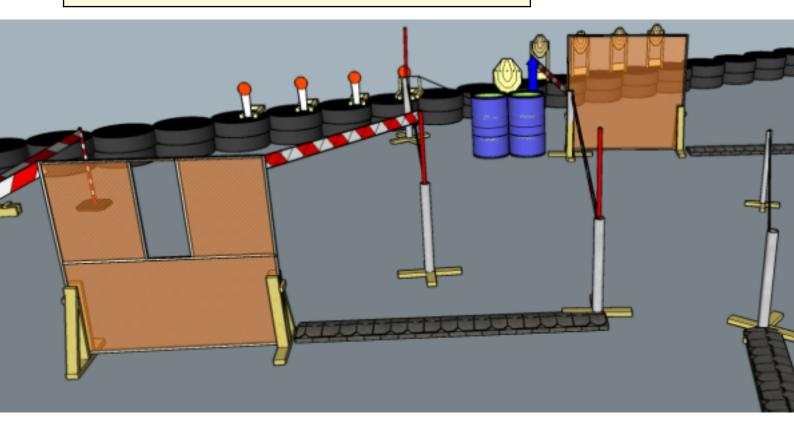
1. Old standard x2



CoF	Comstock - Medium	Points	65 p
Targets	6 paper, 1 popper, 2 no-shoot, Total 7 targets	Min rounds	13
Firearm	Handgun	Match-%	13.40%

Procedure	On start signal engage all targets within the demarcated area. Tirethreads on ground = faultline. Red/white tape = walls extending up/down to infinity
Starting position	Center of angle, toes touching faultline, RO demonstrates
Firearm ready condition	1, gun loaded & holstered
Start on	Audible signal
Stop on	Last shot
Penalties	As per current edition of rules
Safety angles	Left: mark, end of building, right: box on ground/90deg when facing berm, vertical: top of berm, horizontal when reloading
Setup notes	Chaptha Coord to https://eh.patropout.it.gov. 2005.00.00.05

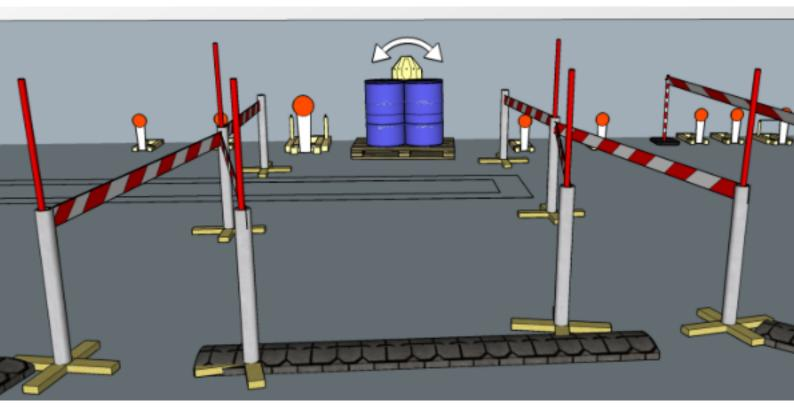
2. One old, one new



CoF	Comstock - Medium	Points	70 p
Targets	5 paper, 4 popper, Total 9 targets	Min rounds	14
Firearm	Handgun	Match-%	14.43%

Procedure	On start signal engage all targets within the demarcated area. Tirethreads on ground = faultline. Red/white tape = walls extending up/down to infinity
Starting position	Anywhere in demarcated area
Firearm ready condition	1, gun loaded & holstered
Start on	Audible signal
Stop on	Last shot
Penalties	As per current edition of rules
Safety angles	Left: mark, end of building, right: box on ground/90deg when facing berm, vertical: top of berm, horizontal when reloading
Setup notes	

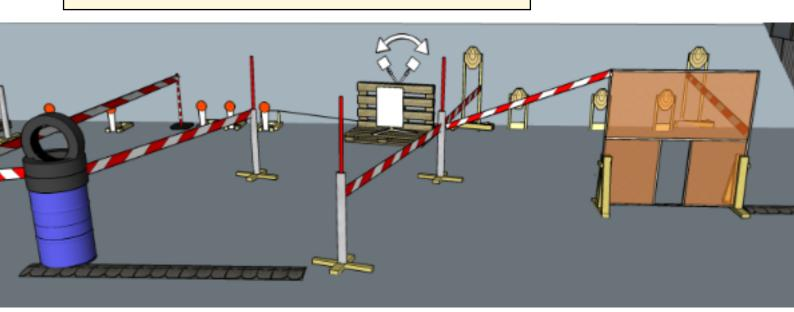
3. T.E. Lawrence



CoF	Comstock - Short	Points	35 p
Targets	1 paper, 5 popper, Total 6 targets	Min rounds	7
Firearm	Handgun	Match-%	7.22%

Procedure	On start signal engage all targets within the demarcated area. Tirethreads on ground = faultline. Red/white tape = walls extending up/down to infinity
Starting position	Anywhere in demarcated area
Firearm ready condition	1, gun loaded & holstered
Start on	Audible signal
Stop on	Last shot
Penalties	As per current edition of rules
Safety angles	Left: box on ground, right: mark on wall, vertical: top of berm (logs), horizontal when reloading
Setup notes	

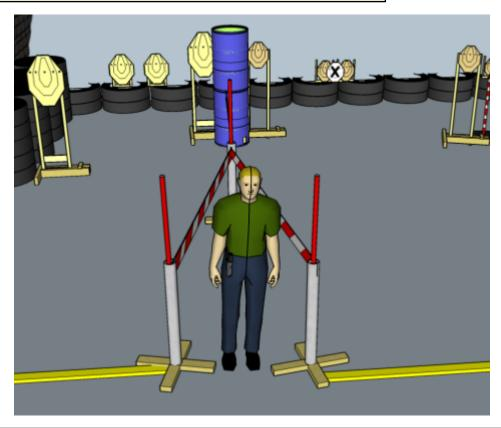
4. Alvin York



CoF	Comstock - Medium	Points	75 p
Targets	5 paper, 3 popper, 2 plates, Total 10 targets	Min rounds	15
Firearm	Handgun	Match-%	15.46%

Procedure	On start signal engage all targets within the demarcated area. Tirethreads on ground = faultline. Red/white tape = walls extending up/down to infinity. Poppers must be shot through tire or if visible from other angle
Starting position	Anywhere in demarcated area
Firearm ready condition	1, gun loaded & holstered
Start on	Audible signal
Stop on	Last shot
Penalties	As per current edition of rules
Safety angles	Left: box on ground, right: mark on wall, vertical: top of berm (logs), horizontal when reloading
Setup notes	

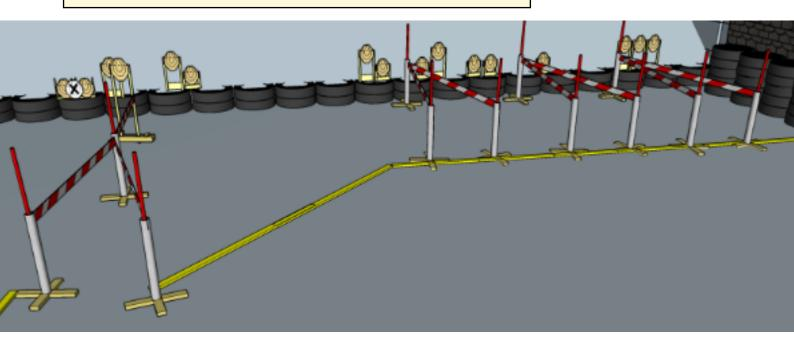
5. Gary Gordon



CoF	Comstock - Medium	Points	80 p
Targets	8 paper, 1 no-shoot, Total 8 targets	Min rounds	16
Firearm	Handgun	Match-%	16.49%

Procedure	On start signal engage all targets within the demarcated area. Tirethreads on ground = faultline. Red/white tape = walls extending up/down to infinity.
Starting position	In center of angle, between target holders, RO demonstrates
Firearm ready condition	3, gun loaded & holstered, handgun uprange, PCC downrange
Start on	Audible signal
Stop on	Last shot
Penalties	As per current edition of rules
Safety angles	Left/right: 90deg when facing berm, vertical: top of berm, horizontal when reloading
Setup notes	Shoot'n Score It https://shootpscoreit.com 2025-08-09 00:05

6. Randall Shughart



CoF	Comstock - Long	Points	160 p
Targets	16 paper, 1 no-shoot, Total 16 targets	Min rounds	32
Firearm	Handgun	Match-%	32.99%

Procedure	On start signal engage all targets within the demarcated area. Red/white tape = walls extending up/down to infinity
Starting position	Anywhere in demarcated area
Firearm ready condition	1, gun loaded & holstered
Start on	Audible signal
Stop on	Last shot
Penalties	As per current edition of rules
Safety angles	Left/right: 90deg when facing berm, vertical: top of berm, horizontal when reloading
Setup notes	