
















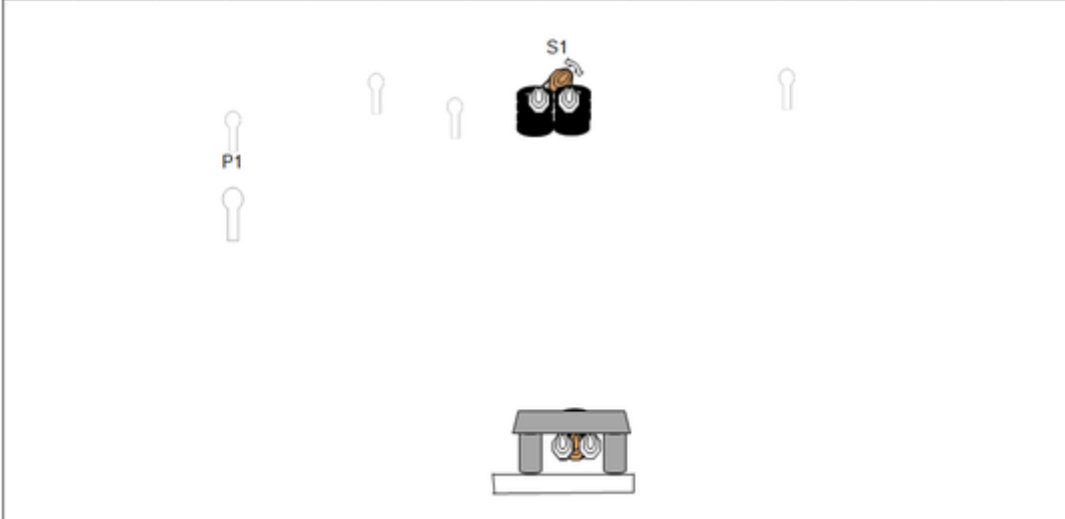
1. FAZNET

STAGE NUMBER:	1	RANGE NUMBER:	1	Sponsored by: FAZNET									
START POSITION:	Shooter starts anywhere in the designated area. Gun is loaded and holstered. Hands relaxed at sides when ready.												
STAGE PROCEDURE:	At the start signal, engage targets from within the designated area.												
	12		4		0		4		0		0		4
													

CoF	Comstock - Short	Points	60 p
Targets	4 paper, 4 popper, 4 no-shoot, Total 8 targets	Min rounds	12
Firearm	Handgun	Match-%	9.45%

Procedure	
Starting position	Gun loaded & holstered
Firearm ready condition	
Start on	Audible signal
Stop on	Last shot
Penalties	As per current edition of rules
Safety angles	L/R
Setup notes	









2. SPARTAN ARMS INTERNATIONAL

STAGE NUMBER:	2	RANGE NUMBER:	2	Sponsored by: SPARTAN ARMS INTERNATIONAL									
START POSITION:	Shooter starts anywhere in the designated area. Gun is loaded and placed flat on table pointing downrange . Hands relaxed at sides when ready.												
STAGE PROCEDURE:	At the start signal, engage targets from within the designated area. P1 activates S1, S1 remains visible.												
	9		2		0		4		1		4		0
													

CoF	Comstock - Short	Points	45 p
Targets	2 paper, 5 popper, 4 no-shoot, Total 7 targets	Min rounds	9
Firearm	Handgun	Match-%	7.09%

Procedure	
Starting position	Gun loaded & holstered
Firearm ready condition	
Start on	Audible signal
Stop on	Last shot
Penalties	As per current edition of rules
Safety angles	L/R
Setup notes	








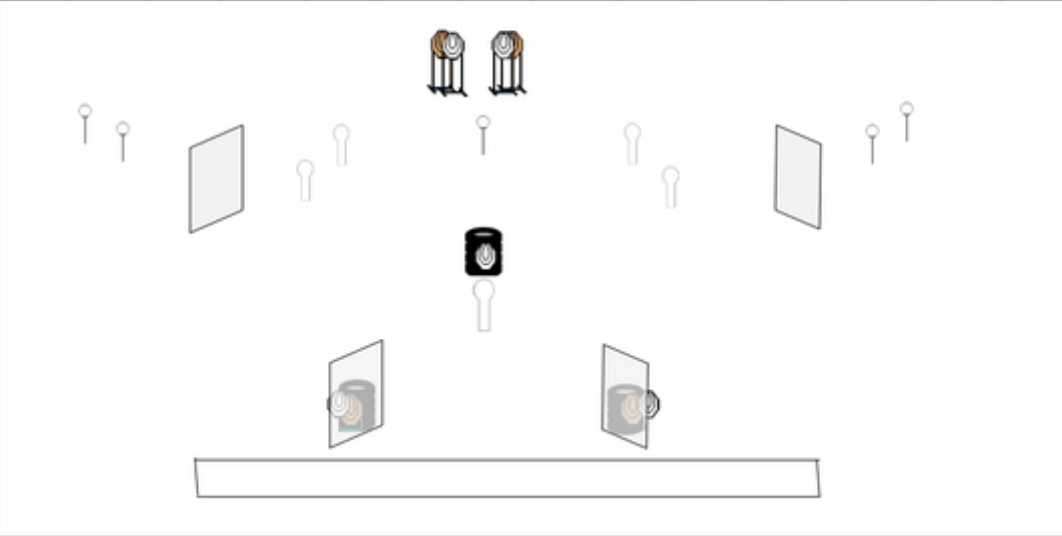
3. PROF ENGINEERING

STAGE NUMBER:	3	RANGE NUMBER:	3	Sponsored by: PROF ENGINEERING									
START POSITION:	Shooter starts anywhere in the designated area. Gun is loaded and holstered. Hands relaxed at sides when ready.												
STAGE PROCEDURE:	At the start signal, engage targets from within the designated area. P1 activates S1, S1 remains visible.												
	32		10		0		4		2		5		5
													

CoF	Comstock - Long	Points	160 p
Targets	10 paper, 12 popper, 4 no-shoot, Total 22 targets	Min rounds	32
Firearm	Handgun	Match-%	25.20%

Procedure	
Starting position	Gun loaded & holstered
Firearm ready condition	
Start on	Audible signal
Stop on	Last shot
Penalties	As per current edition of rules
Safety angles	L/R
Setup notes	

4. MOTRADE ENGINEERING

STAGE NUMBER:	4	RANGE NUMBER:	4	Sponsored by: MOTRADE ENGINEERING									
START POSITION:	Shooter starts anywhere in the designated area. Gun is loaded and holstered. Hands relaxed at sides when ready.												
STAGE PROCEDURE:	At the start signal, engage targets from within the designated area.												
	18		4		0		5		1		4		5
													

CoF	Comstock - Medium	Points	90 p
Targets	4 paper, 10 popper, 5 no-shoot, Total 14 targets	Min rounds	18
Firearm	Handgun	Match-%	14.17%

Procedure	
Starting position	Gun loaded & holstered
Firearm ready condition	
Start on	Audible signal
Stop on	Last shot
Penalties	As per current edition of rules
Safety angles	L/R
Setup notes	








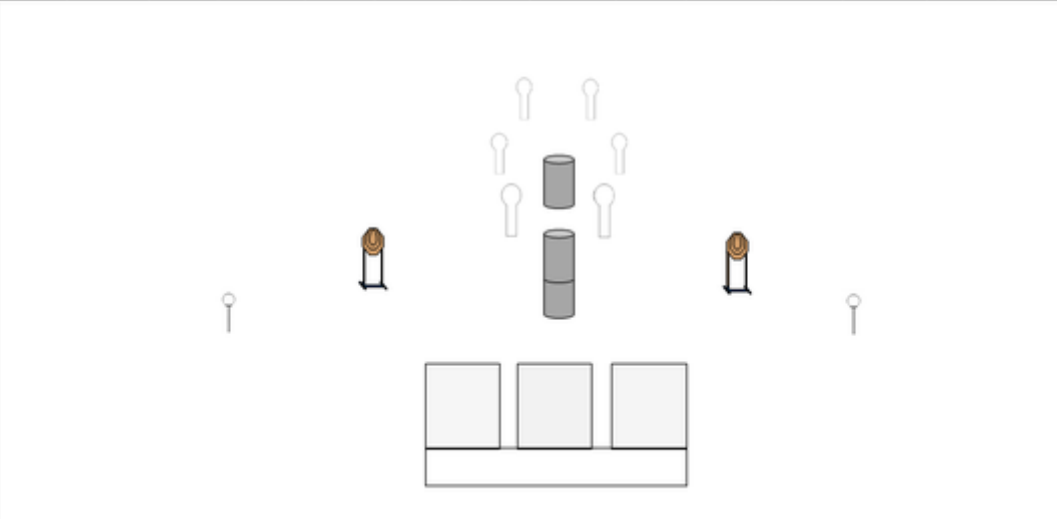
5. ESKAN INVESTMENTS

STAGE NUMBER:	5	RANGE NUMBER:	5	Sponsored by: ESKAN INVESTMENTS									
START POSITION:	Shooter starts anywhere in the designated area. Gun is loaded and holstered. Hands relaxed at sides when ready.												
STAGE PROCEDURE:	At the start signal, engage targets from within the designated area. P1 activates S1 and M1. Both S1 and M1 remain visible.												
	20		8		0		3		2		0		2

CoF	Comstock - Medium	Points	100 p
Targets	8 paper, 4 popper, 3 no-shoot, Total 12 targets	Min rounds	20
Firearm	Handgun	Match-%	15.75%

Procedure	
Starting position	Gun loaded & holstered
Firearm ready condition	
Start on	Audible signal
Stop on	Last shot
Penalties	As per current edition of rules
Safety angles	L/R
Setup notes	








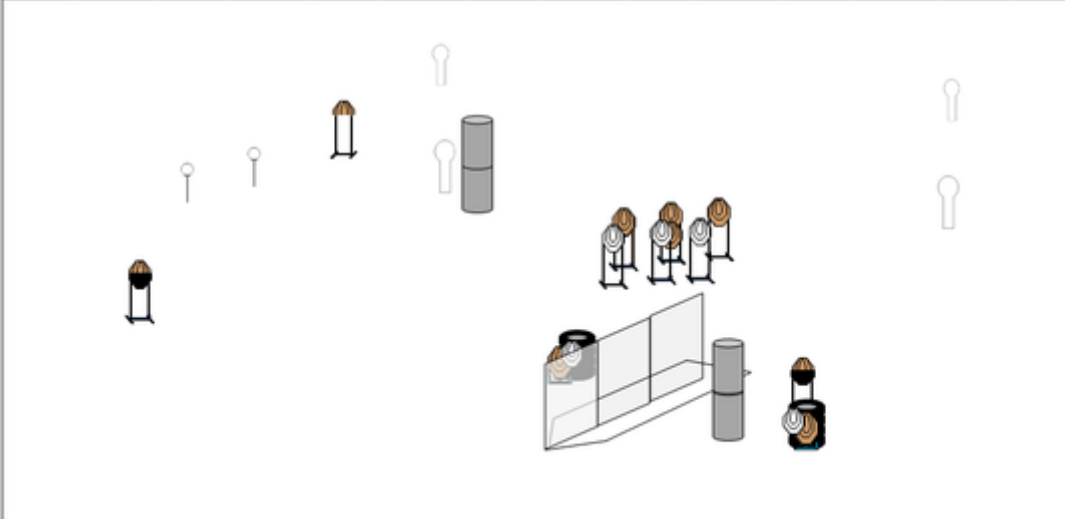
6. FIREWORX

STAGE NUMBER:	6	RANGE NUMBER:	7	Sponsored by: FIREWORX									
START POSITION:	Shooter starts anywhere in the designated area. Gun is loaded and holstered. Hands relaxed at sides when ready.												
STAGE PROCEDURE:	At the start signal, engage targets from within the designated area.												
	12		2		0		0		2		4		2
													

CoF	Comstock - Short	Points	60 p
Targets	2 paper, 8 popper, Total 10 targets	Min rounds	12
Firearm	Handgun	Match-%	9.45%

Procedure	
Starting position	Gun loaded & holstered
Firearm ready condition	
Start on	Audible signal
Stop on	Last shot
Penalties	As per current edition of rules
Safety angles	L/R
Setup notes	

8. SA BLOCK AFRIMAT

STAGE NUMBER:	8	RANGE NUMBER:	9	Sponsored by: SA BLOCK - AFRIMAT									
START POSITION:	Shooter starts anywhere in the designated area. Gun is loaded and holstered. Hands relaxed at sides when ready.												
STAGE PROCEDURE:	At the start signal, engage targets from within the designated area.												
	24		9		0		5		2		2		2
													

CoF	Comstock - Medium	Points	120 p
Targets	9 paper, 6 popper, 5 no-shoot, Total 15 targets	Min rounds	24
Firearm	Handgun	Match-%	18.90%

Procedure	
Starting position	Gun loaded & holstered
Firearm ready condition	
Start on	Audible signal
Stop on	Last shot
Penalties	As per current edition of rules
Safety angles	L/R
Setup notes	